


TJNClass T 300Vac, 1-1200A Very Fast Acting Fuses



Catalog Symbol: TJN

Current-Limiting Very Fast-Acting

Volts: 300Vac (or less*)

160Vdc (15-600A)

Amps: 1 to1200A **IR:** 200kA RMS Sym.

20kAIC (15-600A)

Agency Information: CE, UL Listed, Std. 248-15, Class T, Guide JDDZ, File E4273, CSA Certified, C22.2 No. 248.12, Class 1422-02, File 53787

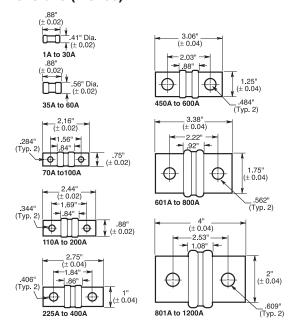
*15-600A rated 160Vdc, 601-1200A rated 170Vdc and 100 kAIC.

Features

- Small, space-saving fuses provide a high degree of current-limitation on short-circuits for excellent component protection.
- Commonly applied in electric heat circuits, load center, disconnect switches, and meters.
- The small size of the TJN fuses permits installation in panelboards and control centers for system upgrading when existing circuit breakers cannot safely interrupt larger available short-circuit currents.
- · High speed of response for semiconductor protection.

Catalog	Numbers (amp	s) TJN150	TJN500
TJN3	TJN50	TJN175	TJN600
TJN6	TJN60	TJN200	TJN700
TJN10	TJN70	TJN225	TJN800
TJN15	TJN80	TJN250	TJN1000
TJN20	TJN90	TJN300	TJN1200
TJN25	TJN100	TJN350	
TJN35	TJN110	TJN400	
TJN40	TJN125	TJN450	

Dimensions (inches)



Carton Quantity and Weight

	Carton	Weight per Carton		
<u>Amps</u>	Quantity	<u>lbs</u>	<u>kg</u>	
1–30	10	0.12	0.05	
35–60	10	0.23	0.10	
70–100	5	0.36	0.16	
110–200	1	0.14	0.06	
225–400	1	0.25	0.11	
450–600	1	0.44	0.20	
700–800	1	0.80	0.36	
1000-1200	1	1.45	0.66	

Class T Fuse Blocks (300V) Catalog Data Catalog Numbers

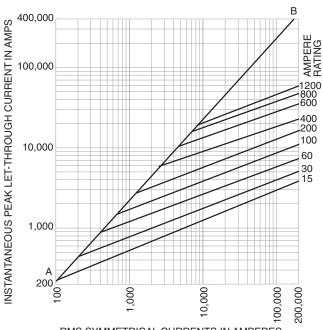
		<u>Catalog Numbers</u>		
<u>Amps</u>	<u>Poles</u>	<u>Screw</u>	Box Lug	
0.5	2	T30030-2SR	T30030-2CR	
to	3	T30030-3SR	T30030-3CR	
30	4	T30030-4SR	T30030-4CR	
31	2	T30060-2SR	T30060-2CR	
to	3	T30060-3SR	T30060-3CR	
60	4	T30060-4SR	T30060-4CR	
61	1	_	T30100-1C	
to	2	_	T30100-2C	
100	3	_	T30100-3C	
101 to	1	_	T30200-1C	
200	3	_	T30200-3C	
201 to 400	1	_	T30400-1C	
401 to 600	1	_	T30600-1C	

BU-SB07255



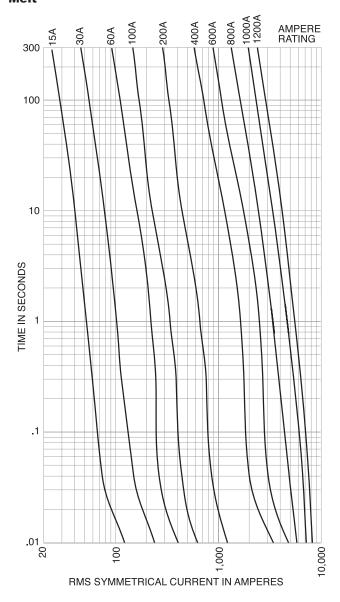
TJNClass T 300Vac, 1-1200A Very Fast Acting Fuses

Current Limitation Curves



RMS SYMMETRICAL CURRENTS IN AMPERES
A-B = ASYMMETRICAL AVAILABLE PEAK (2.3 x SYMM RMS AMPS)

Time-Current Characteristic Curves- Average Melt



The only controlled copy of this document is the electronic read-only version maintained by Cooper Bussmann. All other copies of this document are by definition uncontrolled. This bulletin is intended to clearly present comprehensive product data and provide technical information that will help the end user with design applications. Cooper Bussmann reserves the right, without notice, to change design or construction of any products and to discontinue or limit distribution of any products. Cooper Bussmann also reserves the right to change or update, without notice, any technical information contained in this bulletin. Once a product has been selected, it should be tested by the user in all possible applications.



BU-SB07255