### The Versatile Outlet Box for New or Old Work • 2-Hour Fire Rating



Fast and easy to install, Arlington's versatile outlet box is the **ONE-BOX™** for new or old work.

It mounts directly to a wood or steel stud for a super secure installation.

Angled screws inside the ONE-BOX affix it firmly to the stud. It has no "wings" so there's no wobble.

#### **New Work**

Is ONE-BOX set too far forward or back? No problem! Back out the screws and quickly move it.

**Old Work** ONE-BOX provides a secure installation, mounting directly to the stud - rather than to just the drywall.



- Single gang offers extra-large capacity: 22 cubic inches
- UL Listed, 2-Hour Fire Rating
- Single and multiple gangs include installed NM cable connector
- Horizontal and vertical styles
- Optional low voltage separator for multiple gang boxes













# Arlington®

1 Stauffer Industrial Park Scranton, PA 18517 800/233.4717 • Fax 570/562.0646 www.aifittings.com

## Secure Installation • Mounts Directly to a Wood or Steel Stud






1 Attach ONE-BOX to wood or steel stud with captive installation screws. If box is too far forward or back, back the screws out to



2 Pull wire through NM cable connector. (ships installed)



1 Position ONE-BOX adjacent to stud. Use box as template to cut hole.



2 Pull wire through installed NM cable connector. Insert ONE-BOX.



3 Mount ONE-BOX directly to stud with shipped in place screws.








**Arlington**®

1 Stauffer Industrial Park Scranton, PA 18517 800/233.4717 • Fax 570/562.0646 www.aifittings.com



Add suffix 'GC' when ordering in Canada, to include ground clip, for example F101GC












Made in USA



Patented ONE-BOX 2007 REV0121

### The Versatile Outlet Box for New or Old Work • 2-Hour Fire Rating



Fast and easy to install, Arlington's versatile outlet box is the **ONE-BOX™** for new or old work.

It mounts directly to a wood or steel stud for a super secure installation.

Angled screws inside the ONE-BOX affix it firmly to the stud. It has no "wings" so there's no wobble.

#### **New Work**

Is ONE-BOX set too far forward or back? No problem! Back out the screws and quickly move it.

**Old Work** ONE-BOX provides a secure installation, mounting directly to the stud - rather than to just the drywall.



- Single gang offers extra-large capacity: 22 cubic inches
- UL Listed, 2-Hour Fire Rating
- Single and multiple gangs include installed NM cable connector
- Horizontal and vertical styles
- Optional low voltage separator for multiple gang boxes













# Arlington®

1 Stauffer Industrial Park Scranton, PA 18517 800/233.4717 • Fax 570/562.0646 www.aifittings.com

## Secure Installation • Mounts Directly to a Wood or Steel Stud






1 Attach ONE-BOX to wood or steel stud with captive installation screws. If box is too far forward or back, back the screws out to



2 Pull wire through NM cable connector. (ships installed)



1 Position ONE-BOX adjacent to stud. Use box as template to cut hole.



2 Pull wire through installed NM cable connector. Insert ONE-BOX.



3 Mount ONE-BOX directly to stud with shipped in place screws.








**Arlington**®

1 Stauffer Industrial Park Scranton, PA 18517 800/233.4717 • Fax 570/562.0646 www.aifittings.com



Add suffix 'GC' when ordering in Canada, to include ground clip, for example F101GC












Made in USA



Patented ONE-BOX 2007 REV0121